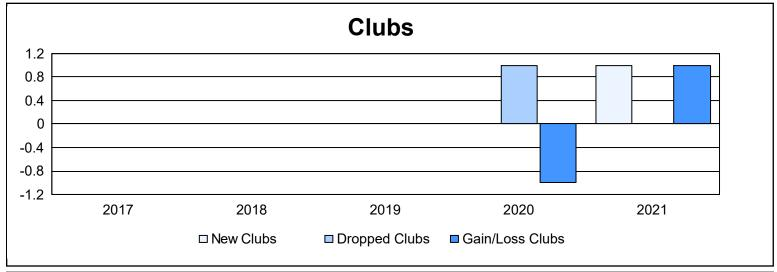
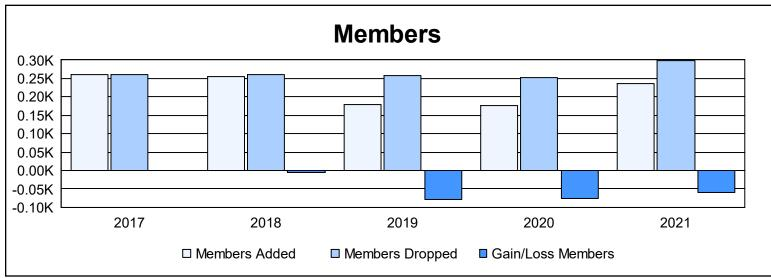
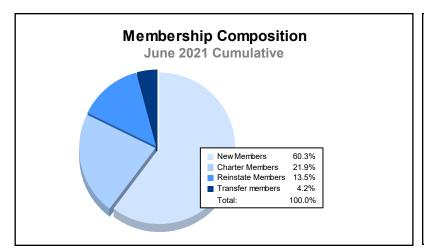
District 21 S

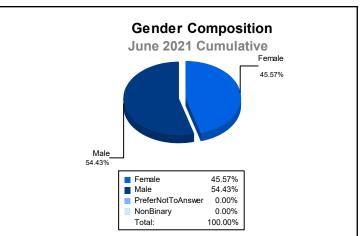
As of June 2021 Cumulative

Year	New Clubs	Dropped Clubs	Gain/ Loss Clubs	New Members	Charter Members	Reinstate Members	Transfer Members	Total Member Added	Total Members Dropped	Gain/ Loss Members
2016-2017	0	0	0	187	3	33	37	260	260	0
2017-2018	0	0	0	191	3	18	43	255	260	-5
2018-2019	0	0	0	130	1	21	27	179	259	-80
2019-2020	0	1	-1	134	6	20	17	177	253	-76
2020-2021	1	0	1	143	52	32	10	237	298	-61
Average	0	0	0	157	13	25	27	222	266	-44









MBR0065 Page 2 of 2 11/15/2021 2:33:07AM